
Peter Ch. Löschl, ABA – Invest in Austria 2018



# Austria – Investment Climate Reasons to Invest in Austria – Perspectives -Dynamics





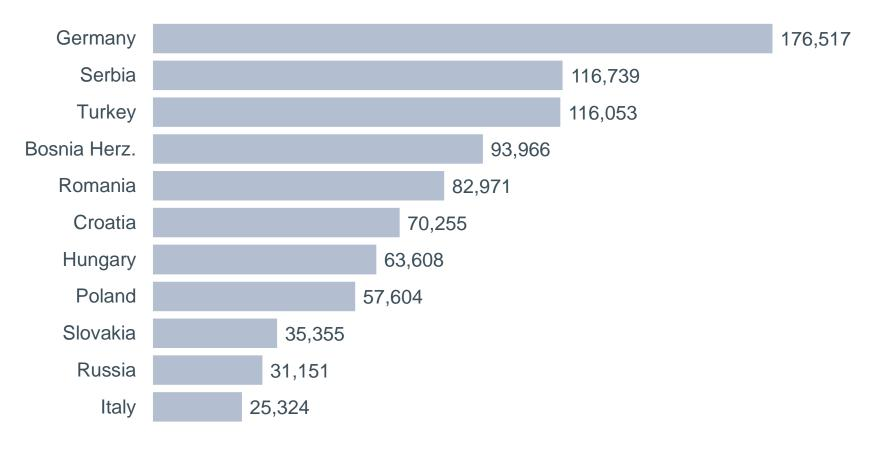
# Strong Economy in the Heart of Europe

- Area: 83,872 km<sup>2</sup>
- People: 8.77 m.
- GDP growth: 3.0% (2018 FC)
- GDP / capita: € 36,405
- R&D quota: 3.14%



# "New" Austrians

#### Largest foreign population groups

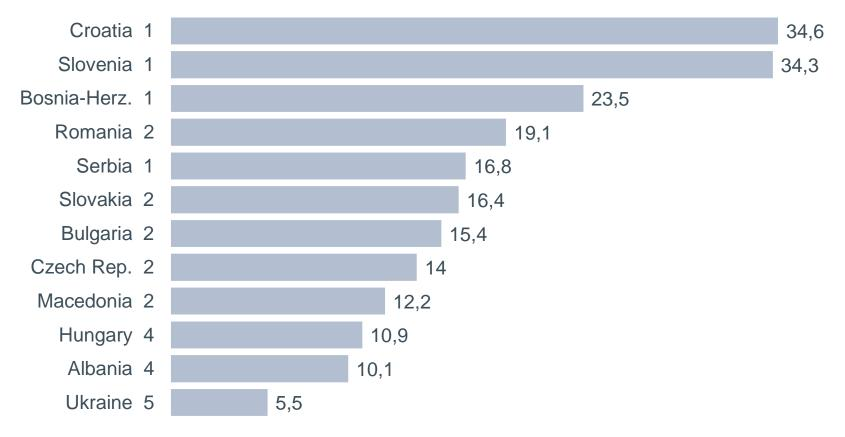


Source: Statistik Austria 2016



# Top Investor: Austrian FDI in CEE

Percentage of total investment in respective country and Austria's rank as investor, 2014



Source: WIIW (Vienna Institute for International Economic Studies)





# You Know Austria Like This...

# ... or Like That...



# ... or Like That...





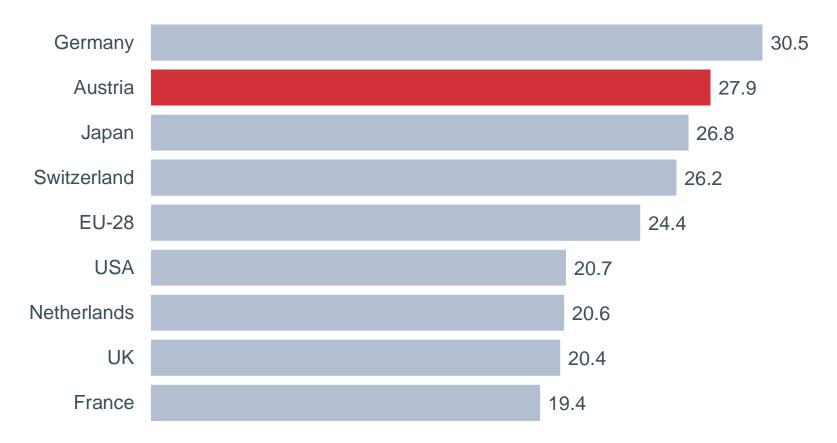
# ... but Best Like That





# You Are Investing in an Industrial Country

Production sector as percentage of GDP, 2016

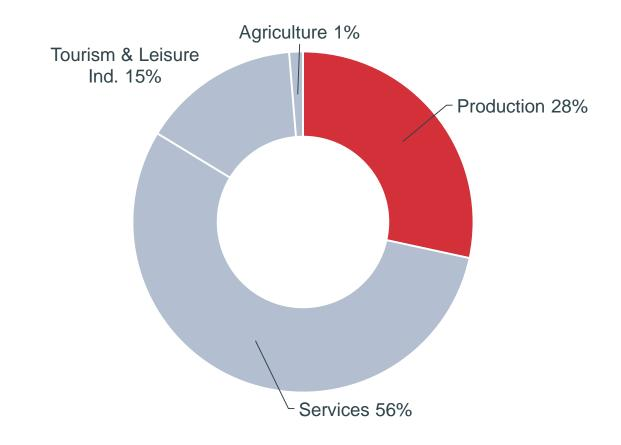


Source: OECD, Eurostat 2016



# You Are investing in an Industrial Country

Production sector as percentage of GDP



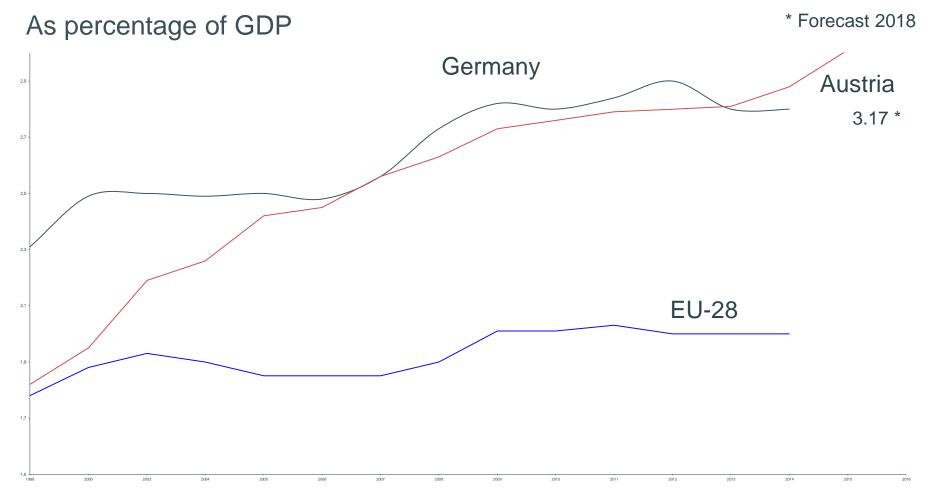
## Expert Staff for Sustainable Corporate Sucess in R&D

- Dual educational system
- Vocational schools (HAK, HTL unique to Austria)
- 21 Academies of applied sciences offering approx. 400 courses
- 22 public universities
- 12 private universities
- Foreign language competencies
- More than 1,000 extra-university research institutions





# Austria's R&D Expenditures Grow Above Average



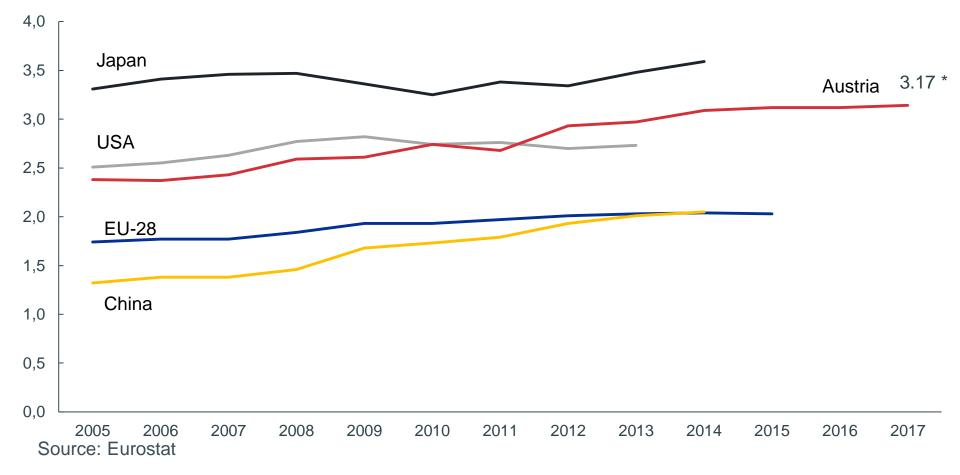
Source: Eurostat



\* Forecast 2018

# Austria's R&D Expenditures Grow Above Average

As percentage of GDP, 2005 - 2015





## COMET – All Centers in Austria

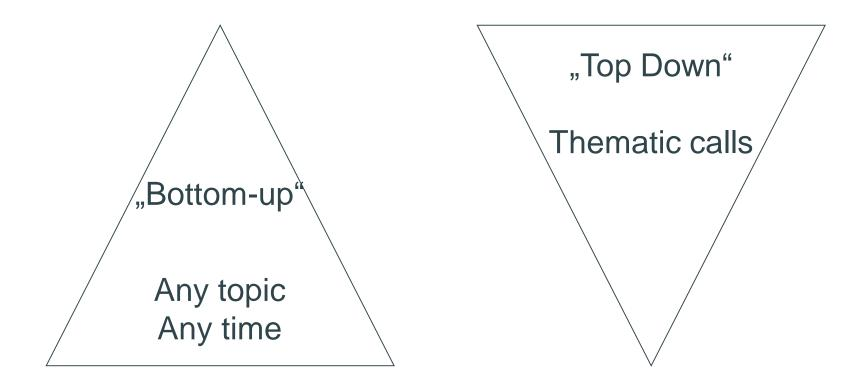


Stand: 10.07.2014 Quelle: FFG Förderstatistik © 2014 Österreichische Forschungsförderungsgesellschaft



# Subsidies for R&D Projects are Available

Via Two Main Program Lines



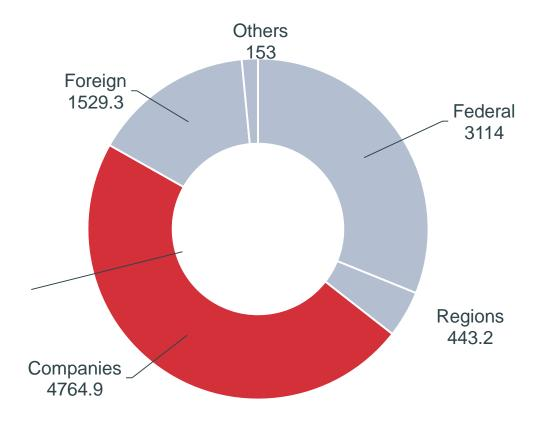
"Basic programme"

"Special programs"

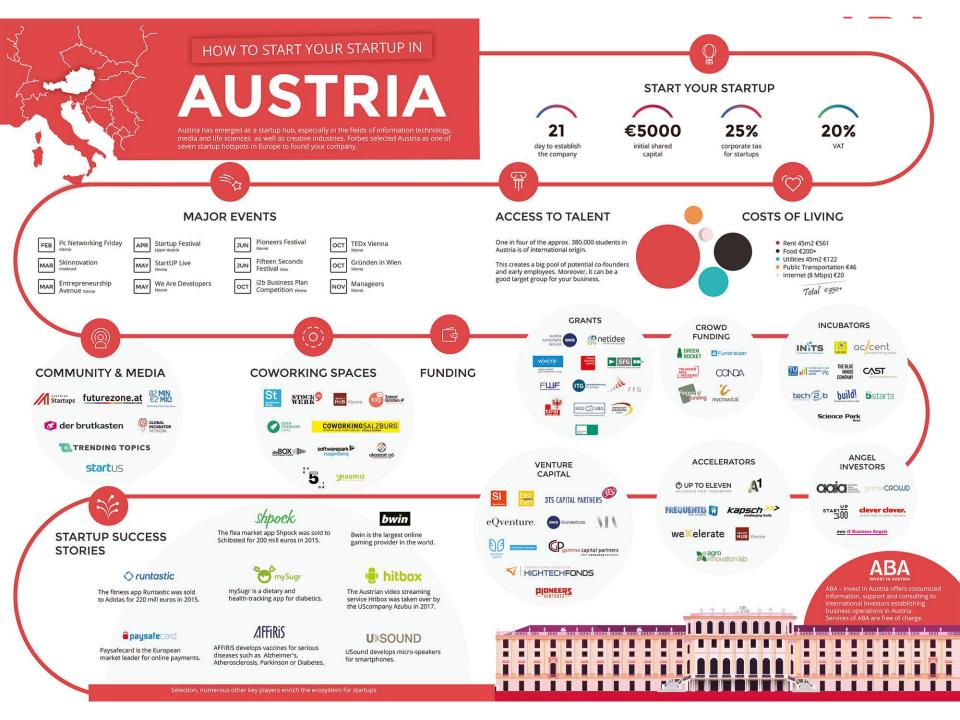


# Austrian Expenditures in R&D

#### Total 2016: 10,744.16 m. €



Source: Statistik Austria 2016



# Investor-friendly Tax System

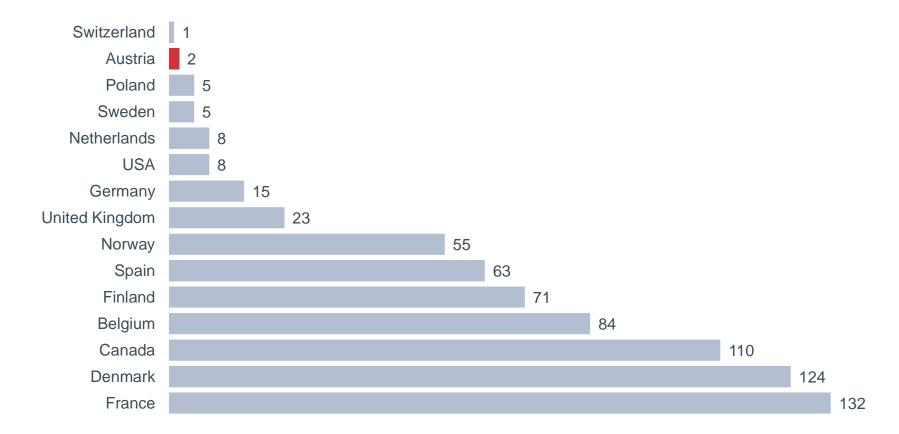
- Corporate tax rate: 25%
- Modern group taxation
- Tax premium for R&D: 14% (2018)
- No trade tax
- No net worth tax
- Double taxation treaties





## No Strikes

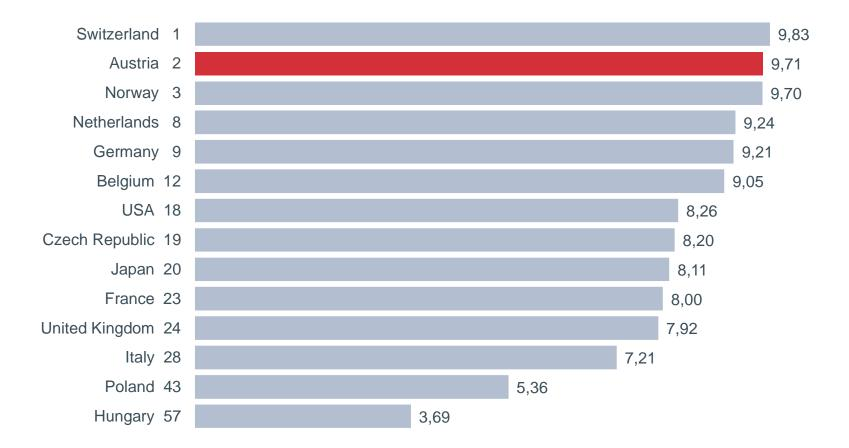
Working days lost to strikes per 1,000 employees – annual average 2005-2014



Source: WSI - Hans Böckler Foundation 2016



# Unmatched Quality of Llfe Maximum = 10



Source: World Competitiveness Yearbook 2016





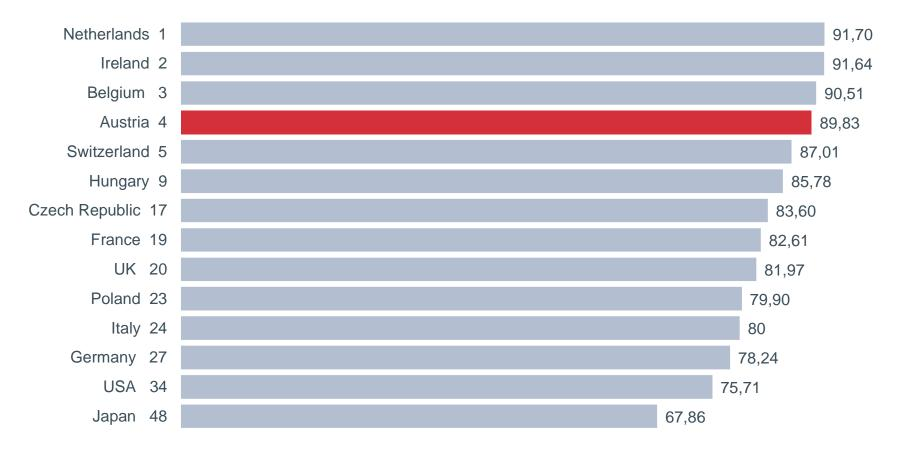
Vienna: HQ-Location for International Organizations and Top Conference City

- Only UN headquarters in the EU
- 30 HQs of international organizations in Vienna
- More than 14,000 international staff and diplomats (UN) are living in Vienna
- Leading conference city (according to ICCA study)
- Skilled HQ staff available



# **Globalized Economy**

#### Maximum = 100

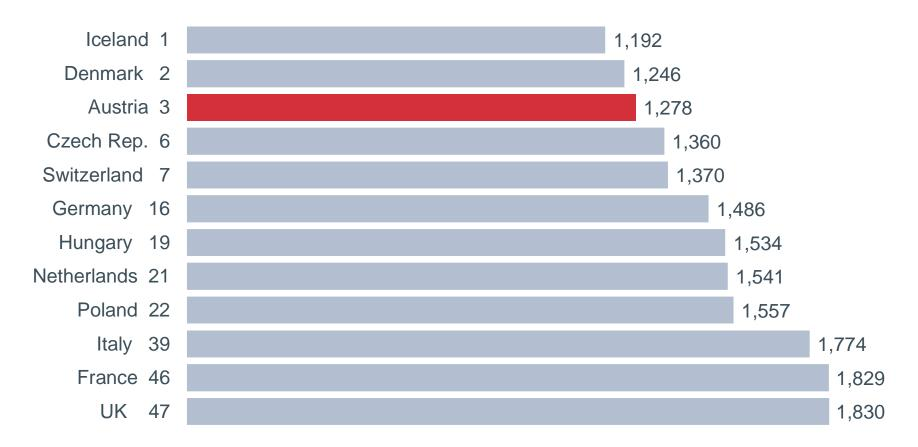


Source: 2016 KOF Index of Globalization



# **Peaceful Country**

#### 1 = state of peace is high

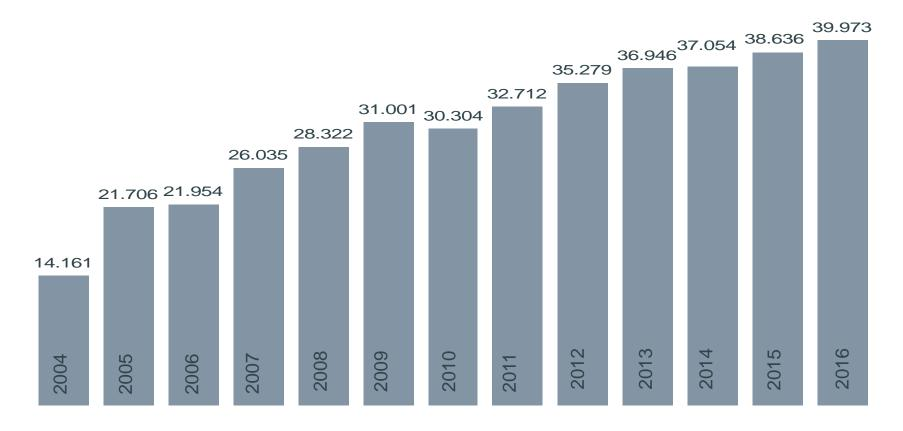


Source: 2016 Global Peace Index



# Newly Established Companies

#### 162 per working day



Source: Austrian Economic Chamber

# 

# What We Can Do for You

- Cost free consulting services :
- Company foundation
- Legal and tax aspects
- Location search
- Incentives
- Regulations
- Business contacts

... making your entry in Austria easy





# ABA – Invest in Austria Your Contact in Vienna



### Peter Ch. Löschl Tel: +43 1 588 58 52 office-cee@aba.gv.at www.investinaustria.at